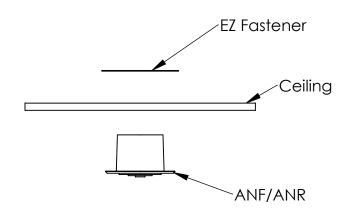
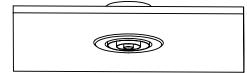
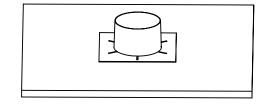
EZ Fastener Installation-Requires access behind mounting surface

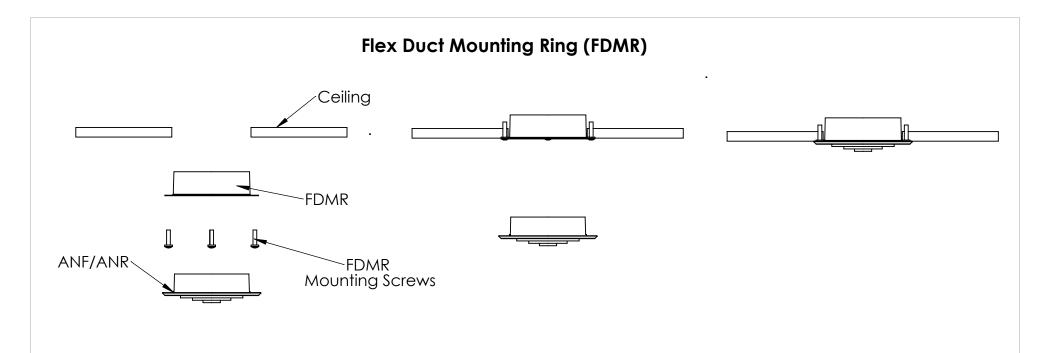




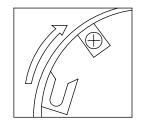


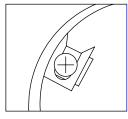
Note: Standard on sizes 3"-5" Mount with provided concealed EZ Fastener Optional on sizes 6"-24"

			UNLESS OTHERWISE SPECIFIED:		NAME	DATE				
			DIMENSIONS ARE IN INCHES	DRAWN	M.H.	06-03-10	AirConcepts			
			TOLERANCES: ±1/32" FRACTIONAL	CHECKED						
			ANGULAR: MACH ± BEND ± TWO PLACE DECIMAL ± THREE PLACE DECIMAL ±	ENG APPR.						
				MFG APPR.						
PROPRIETARY AND CONFIDENTIAL				Q.A.			ANF/ANR Installation	tallation Instruction		
THE INFORMATION CONTAINED IN THIS DRAWING IS THE SOLE PROPERTY OF AIRCONCEPTS, INC. ANY REPRODUCTION IN PART OR AS A WHOLE WITHOUT THE WRITTEN PERMISSION OF AIRCONCEPTS, INC IS PROHIBITED.			MATERIAL				SIZE DWG. NO.	RE	ΞV	
	NEXT ASSY	USED ON	FINISH				Α			
	APPLI	CATION	DO NOT SCALE DRAWING				SCALE: 1:10 WEIGHT:	SHEET 1 O)F 1	



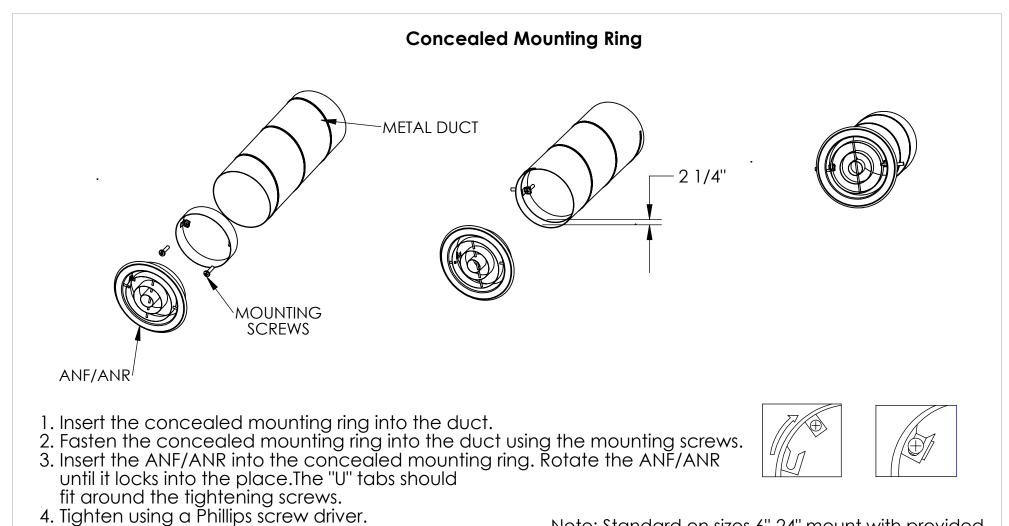
- Insert the FDMR into the ceiling.
 Fasten the FDMR into the ceiling using the mounting screws.
 Insert the ANF/ANR into the FDMR. Rotate the ANF/ANR until it locks into the place.The "U" tabs should fit around the tightening screws.
 Tighten using a Phillips screw driver.





Optional on sizes 6"-24'

			UNLESS OTHERWISE SPECIFIED:		NAME	DATE				
			DIMENSIONS ARE IN INCHES TOLERANCES: ± 1/32" FRACTIONAL ANGULAR: MACH ± BEND ± TWO PLACE DECIMAL ± THREE PLACE DECIMAL ± INTERPRET GEOMETRIC TOLERANCING PER:	DRAWN	M.H.	10/29/14				
				CHECKED						
PROPRIETARY AND CONFIDENTIAL THE INFORMATION CONTAINED IN THIS DRAWING IS THE SOLE PROPERTY OF AIRCONCEPTS, INC. ANY REPRODUCTION IN PART OR AS A WHOLE WITHOUT THE WRITTEN PERMISSION OF AIRCONCEPTS, INC IS PROHIBITED.				ENG APPR.						
				MFG APPR.						
				Q.A.			ANF/ANR Instalation Instruction			
				COMMENTS:						
			MATERIAL				SIZE DWG. NO.	REV		
	NEXT ASSY	USED ON	FINISH				A			
	APPLICATION DO NOT SCALE DRAWING					SCALE: 1:10 WEIGHT:	SHEET 1 OF 1			



Note: Standard on sizes 6"-24" mount with provided concealed mounting ring.

		UNLESS OTHERWISE SPECIFIED:			NAME	DATE				
_			DIMENSIONS ARE IN INCHES	DRAWN	M.H.	03-22-05				
			TOLERANCES: ±1/32" FRACTIONAL	CHECKED						
			ANGULAR: MACH ± BEND ± TWO PLACE DECIMAL ±	ENG APPR.					/	
			THREE PLACE DECIMAL ±	MFG APPR.						
PROPRIETARY AND CONFIDENTIAL THE INFORMATION CONTAINED IN THIS DRAWING IS THE SOLE PROPERTY OF AIRCONCEPTS, INC. ANY REPRODUCTION IN PART OR AS A WHOLE WITHOUT THE WRITTEN PERMISSION OF			INTERPRET GEOMETRIC TOLERANCING PER:	Q.A.			ANF/ANR INSTALLATIO			
		IOLE		Note: Sizes 6"-16" Mount with Provided						
			MATERIAL	Conceal	ed Mounting	Ring	SIZE DWG	. NO.		REV
	NEXT ASSY	USED ON	FINISH				A			
AIRCONCEPTS, INC IS PROHIBITED.	APPL	CATION	DO NOT SCALE DRAWING				SCALE: 1:1	2 WEIGHT:	SHEE	t 1 OF 1